



Multi-crystalline Solar PV Modules

ASP-6-AAA (AAA=255-270) | 60 Cells | 255-270 Wp

Highlights



More power/m2 compared to industry average



Higher specific energy yield (kwh/kwp)due to superior cell + module engineering



Superior performance at NOCT and PCT conditions



Superior low light irradiation performance 200w/m2



Resistant to PID, salt mist and Ammonia



Triple EL checking to ensure defect free modules.

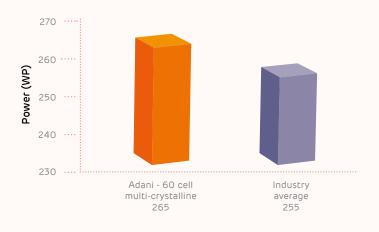
Reduces installation costs by 2%

Reduces transport costs by 2%

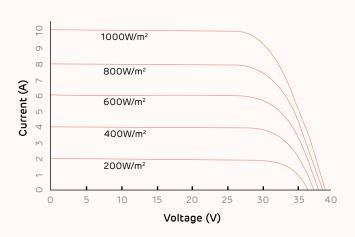
Reduces land costs by 2%

Reduces BOS costs by 2%

Average power 60 cell multi-crystalline module



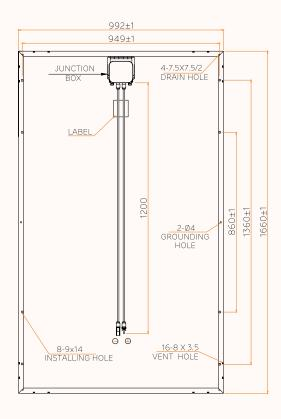
Current-voltage curve





Technical Data

Dimensions in mm



Electrical data-All data refers to STC

Peak power, (0 ~+ 4.99 Wp) Pmax(Wp)	250.0	255.0	260	265	270
Maximum voltage, Vmpp (V)	30.59	30.81	31.11	31.41	31.71
Maximum current, Impp (A)	8.19	8.29	8.38	8.45	8.53
Open circuit voltage, Voc (V)	37.46	38.01	38.11	38.61	38.81
Short circuit current, Isc (A)	8.71	8.93	8.99	9.04	9.1
Module efficiency (%)	15.2	15.5	15.8	16.1	16.4

*STC: Irradiance 1000 W/m², cell temperature 25°C, air mass AM 1.5 according to EN 60904-3. Average efficiency reduction of 4.5 % at 200 W/m² according to EN 60904-1

Electrical parameters at NOCT

Power(Wp) at NOCT	184.4	18.2	191.5	195.8	199.1
V@Pmax(V) at NOCT	27.32	2.66	27.71	28.01	28.08
I@Pmax (A) at NOCT	6.75	6.83	6.91	6.99	7.09
Voc (V) at NOCT	34.75	34.88	34.92	35.08	35.1
Isc (A) at NOCT	7.23	7.3	7.37	7.45	7.52

^{*}NOCT irradiance 800 W/m2, ambient temperature 20°C, wind speed 1 m/sec

Temperature co-efficients (TC) and permissible operating conditions

TC of open circuit voltage (β)	- 0.31 % /°C
TC of short circuit current ($lpha$)	0.069 % /°C
TC of power (Y)	- 0.40 % /°C
Maximum system voltage	1000 V (IEC & UL)
NOCT	44°C ± 2°C
Temperature range	- 40°C to + 85°C

Packing information

Container	40'HC		
Pallets / Container	24		
Pieces / Container	700		

Warranty and certifications

Product warranty**

25 years linear power warranty

Performance guarantee**

Power Degradation < - 2.5 % in first year < - 0.68 % / year in 2-25 years

Approvals and certificates: IEC 61215 Ed2, IEC 61730, IEC 61701, UL 1703, MCS, JET, CEC, CEC-Aus, IEC 62716, IEC 62759















Please read safety and installation instructions before using the product.

Mechanical data

Length	1660 mm
Width	992 mm
Height	35 mm / 40 mm
Weight	17.5 Kg (35 mm) x 18.8 Kg (40 mm)
Junction box	IP67
Cable and connectors	1200 mm length cable, MC4 & Amphenol compatible connectors
Application class	Class A (Safety class II)
Superstrate	High transmittance ARC glass
Cells	60 multi-crystalline solar cells; 4 bus bars; 156x156 mm
Encapsulation	EVA
Substrate	Backsheet
Frame	Anodized aluminium frame with twin wall profile
Mechanical load test as per IEC & UL	5400 Pa-front ; 2400 Pa-back
Maximum series fuse rating	15 A

Sold in India by:

Loop Solar

Call: +91-9971136369

Email: info@loopsolar.com | Web: www.loopsolar.com

- The specifications included in this datasheet are subject to change without notice.
- The electrical data given here is for reference purpose only.
- Please confirm your exact requirements with the sales representative while placing your order.

** Warranty:

Please read Adani solar warranty documents thoroughly.